

Titilola M. Afolabi ^{1,5,6} Sophia Zilber . Kasey Woleben Souad Messahel,PhD, 1,2 Courtney Boggs, RN Danielle Boyce, DPA, MPH Saima Kayani, MD^{1,4} Kevin Freiert, MBA Melinda J. Burnworth

1 - Cure Mito Foundation

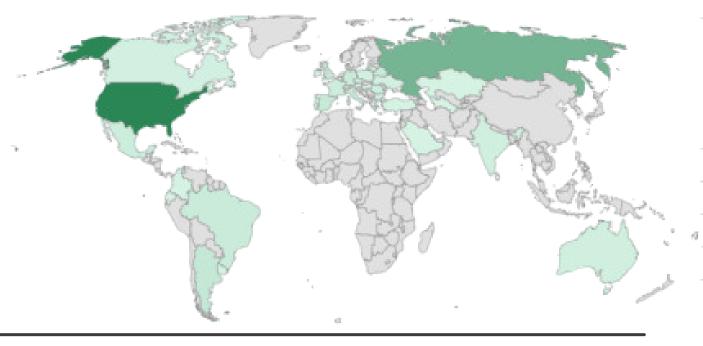
- 2 Department of Neurology, Johns Hopkins School of Medicine
- 3 Peter O'Donnell Jr. Brain Institute, University of Texas Southwestern Medical Center
- 4 University of Texas Southwestern Medical Center 5 - Department of Pharmacy Practice, Midwestern University College of Pharmacy, Glendale
- Campus, Arizona, USA
- 6 Phoenix Children's Hospital, Arizona, USA

Contact: sophia@curemito.org; kasey@curemito.org

Leigh Syndrome **Global Patient** Registry



250+ participants enrolled 35+ countries represented



Introduction

Leigh syndrome (LS) is a rare genetic neurometabolic disorder, that leads to the degeneration of the central nervous system and shortened lifespan. The onset of symptoms usually occurs between the ages of three months and two years, but some patients have a later onset of symptoms. LS can be caused by over 110 mutations in nuclear or mitochondrial DNA and affects 1 in 40,000 individuals.

Cure Mito Foundation is a parent-led and all-volunteer nonprofit organization. The mission of Cure Mito is to unite the global Leigh syndrome community to accelerate patient-centered research, treatments, and cures.

Objectives 2

Leigh syndrome global registry was started by Cure Mito Foundation in September 2021 to meet the following goals:

- Internationally available
- Identify and collect comprehensive information about the LS patients population
- Facilitate clinical trials recruitment
- Consistently share results

4

• Build stronger patients' and researchers' community

Methods 3

Leigh syndrome global registry was started in partnership with the Coordination of Rare Diseases at Sanford (CoRDS). CoRDS is a disease-agnostic platform with data for 1,901 rare diseases, 99 partner groups, 17,589 participants, 50 states, and 94 countries represented - as of May 2023.

Information collected:

• Demographic

• Specialists seen

• Symptoms

Infections

Diagnosis Determined by

• Quality of life

• Caregiver burden

- Genetic mutation
- Time to diagnosis

• Loss of milestones

• Disease management

• Healthcare utilization

Collaborations

- Leigh syndrome patient registry data is interoperable with CDISC standards, as a result of a collaboration with
 - Sumptuous Data Sciences. CDISC is a regulatory standard

Participants are asked to respond to 2 surveys: General survey - uses Common Data Elements (CDE) advised by NIH and Leigh syndrome specific survey

Data analysis was done in SAS 9.4. Current poster presents data collected between September 23, 2022 - May 17, 2023

This study is registered with ClinicalTrials.gov, Identifier NCT01793168

required by the FDA and PMDA.

Leigh syndrome patient registry data is shared into the RDCA-DAP platform by Critical Path Institute.

Registry and its data have been utilized by researchers and industry partners on numerous occasions.



Results 5

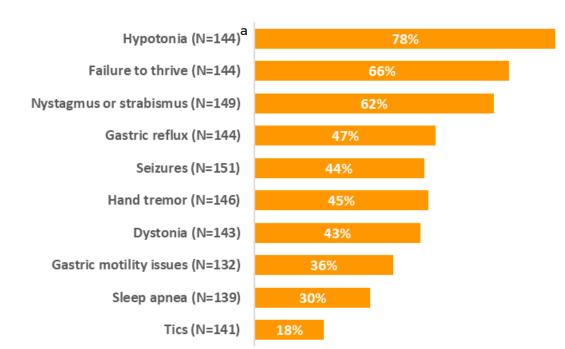
Participants Enrollment

Enrolled: 255; Excluded: 81 - did not complete one or both surveys, 2 - confirmed to be asymptomatic carriers of mutation; Included in analysis: 172

Participant is living, n (%)	158 (91.86)	
Male, n (%)	81 (47.09)	
White, n (%)	129 (75.00)	
Age at survey submission ^a Mean (SD); Median (Q1, Q3); Min, Max	7.4 (9.0); 5.0 (3.0, 8.0); 0, 68	
Age at death ^b Mean (SD); Median (Q1, Q3); Min, Max	3.0 (3.9); 1.5 (1.0, 3.0); 0, 14	
Age at diagnosis ^c Mean (SD); Median (Q1, Q3); Min, Max	3.1 (4.6); 2.0 (1.1, 3.5); 0, 46	

Genetic Testing (N=172) No, 3% ¬ _ _ Don't Know, 2% Not reported, 5% Not reported, 1% Over 5 years, 7% Between 1 - 5 years, 27% Yes, 94%

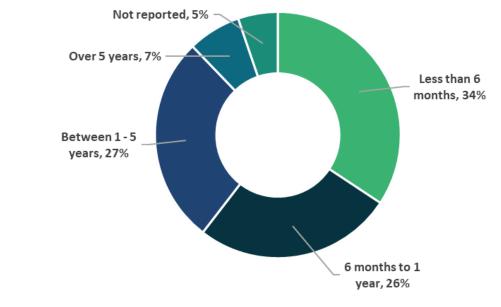
History of Symptoms



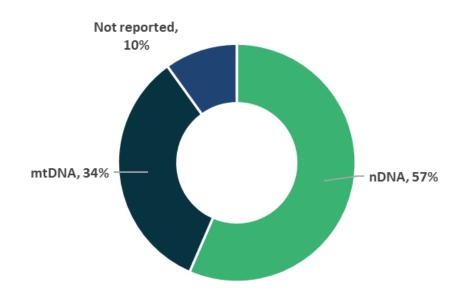
a. N=number of participants

with a valid response (Yes, No) regarding a specific symptom.

Time to Diagnosis (N=172)



Mutation Type (N=161)



a. Calculated for participants whose diagnosis was determined by genetic testing (N=161)

Nuclear DNA Genes

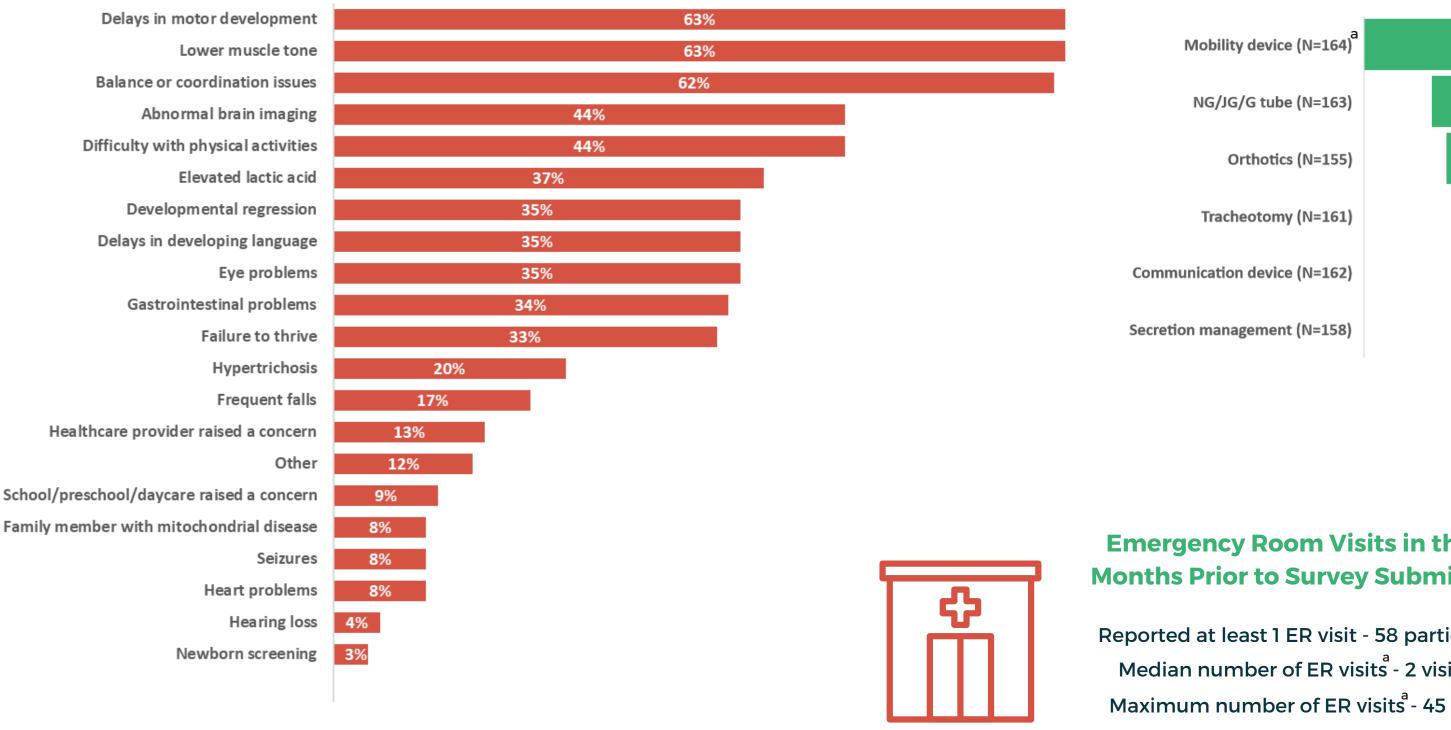
SURF1	ECHS1	MTFMT	NDUFS7	C12ORF65	PDHA1
 BCS1L 	 FOXRED1 	 GTPBP3 	NARS2	NDUFA13	NDUFA9
NDUFAF3	NDUFAF5	NDUFAF6	NDUFAF8	NDUFB3	NDUFS4
SDHA	 SERAC1 	TARS2			

Mitochondrial DNA Genes

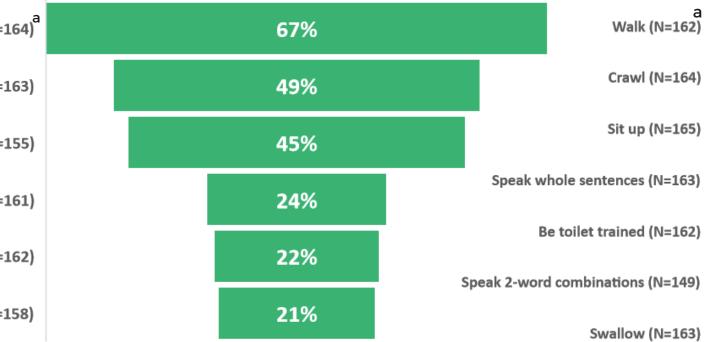
a. Calculated for living participants only (N=158) b. Calculated for deceased participants only (N=14)

c. Calculated for participants with non-missing response (N=143)

Symptoms and Concerns First Noticed (N=172)



Disease Management



a. N=number of participants with a valid response (Yes, No) regarding a specific intervention.

Emergency Room Visits in the 12 Months Prior to Survey Submission

Reported at least 1 ER visit - 58 participants Median number of ER visits⁴ - 2 visits Maximum number of ER visits^a - 45 visits

a. Calculated for those with at least one ER visit.



Nights in the Hospital in the 12 **Months Prior to Survey Submission**

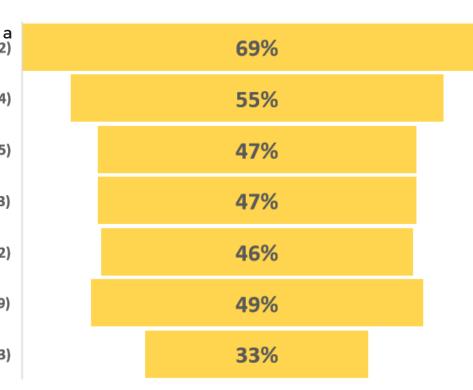
Reported at least 1 night inpatient - 52 participants Median number of nights¹-3 nights Maximum number of nights^a - 150 nights

a. Calculated for those with at least one night in the hospital

Conclusions 6

- Time to diagnosis is significantly shorter than previously reported for mitochondrial disease overall.
- Interventions such as mobility devices, feeding tubes, and others were ranked highly utilized by registry participants.
- Majority have lost or never achieved major
- Approximately 30% of participants are from the US, which is unusual for a US-based registry, indicating it likely being the first truly international registry.

Never achieved or lost milestone

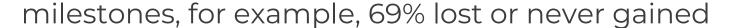


a. N=number of participants with a valid response

(Yes, No, Too young, Never achieved)

regarding a specific milestone.





were overwhelmingly connected to developmental delay



or regression. Only for 13% of participants, first concerns

were raised by a healthcare provider.

• Healthcare system utilization is significant but varies

widely across the respondents.



Rahman, S. (2023). Leigh syndrome. Mitochondrial Diseases, 43-63. https://doi.org/10.1016/b978-0-12-821751-1.00015-4

Clinical Data Acquisition Standards Harmonization (CDASH), https://www.cdisc.org/standards/foundational/cdash

